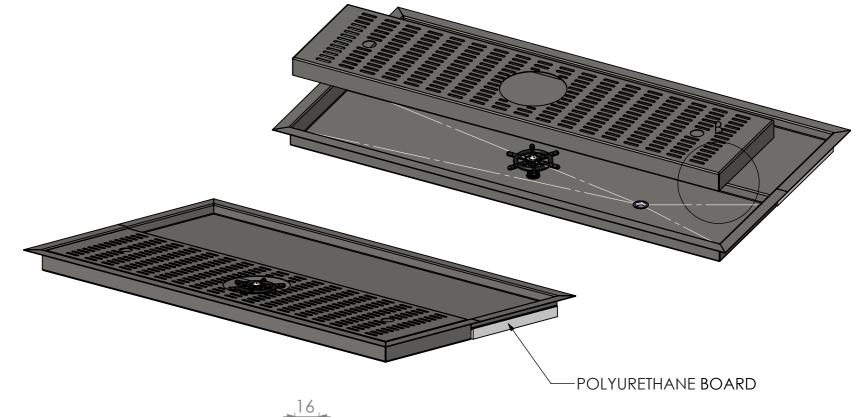

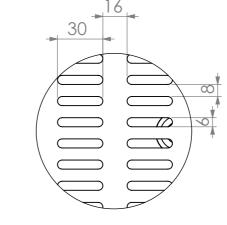


<u>PLAN</u>

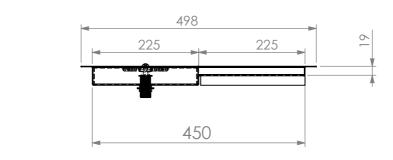




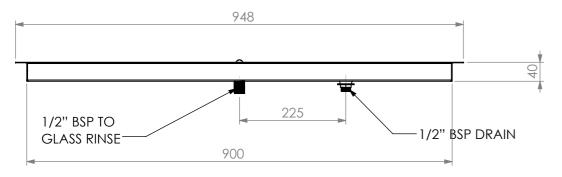


DETAIL B

DETAIL A



**SIDE ELEVATION** 



FRONT ELEVATION

## SBM-DBS-GR-0900



CONSTRUCTION NOTES :

1. TOPS MADE FROM 304 GRADE, 1.2mm STAINLESS STEEL. 2. CUT OUT REQUIRED 905mm X 455mm.

