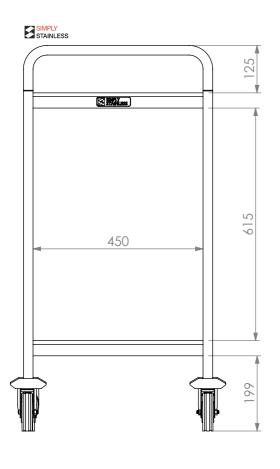
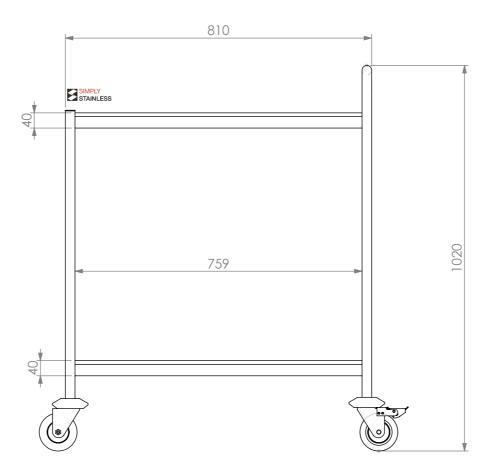


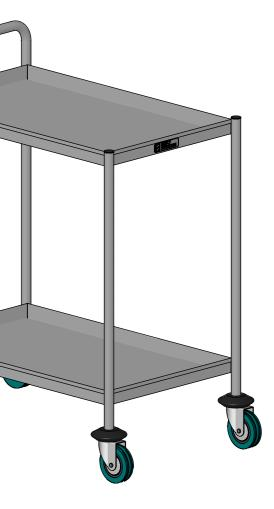
<u>PLAN</u>





FRONT ELEVATION

SIDE ELEVATION





SIZE: A3

SCALE : 1:10

CONSTRUCTION NOTES :

- 1. TOPS MADE FROM 304 GRADE, 1.2mm STAINLESS STEEL.
- 2. FRAME MADE FROM Ø25mm STAINLESS STEEL TUBE
- 3. FEET ARE Ø100mm SWIVEL CASTORS 2x LOCKING AND 2x NON-LOCKING.