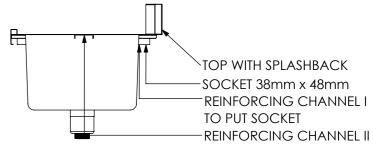
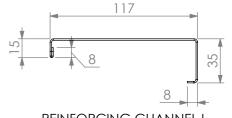


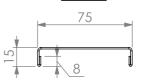
08-6-1500R



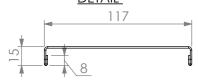
SECTION J-J



REINFORCING CHANNEL I DETAIL



REINFORCING CHANNEL II DETAIL



REINFORCING CHANNEL III DETAIL



CONSTRUCTION NOTES

- 1. TOPS MADE FROM 304 GRADE 1.2mm STAINLESS STEEL.
- 2. REINFORCING CHANNEL I, II & III MADE FROM 1.2mm STAINLESS STEEL.
- 3. SINKS MADE FROM 1.2mm STAINLESS STEEL.
- 4. FRAME MADE FROM Ø38mm STAINLESS STEEL TUBE.
- 5. POTRAIL MADE FROM STAINLESS STEEL ROUND TUBE & SQUARE TUBE.
- 6. FEET ARE ADJUSTABLE STAINLESS STEEL DISC SHAPED FEET.
- 7. WATERCORP & WATERMARK APPROVED SINK WASTE INCLUDED.