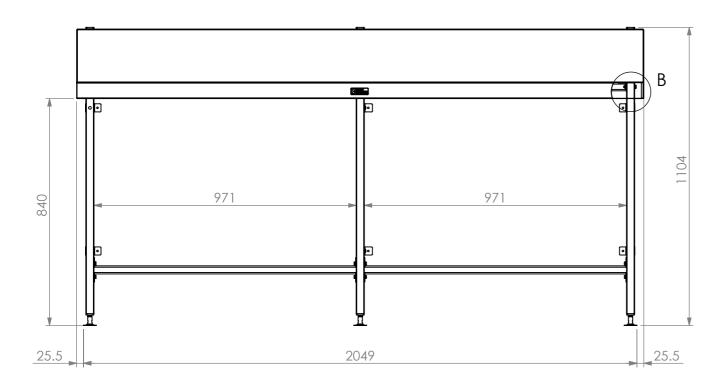
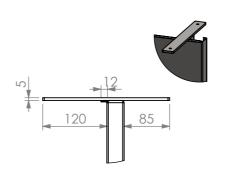


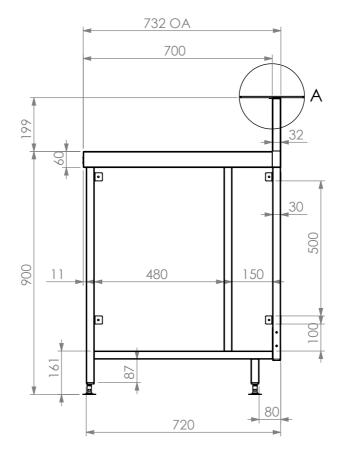
<u>PLAN</u>



## ANGLE UNDER TOP PLATE LEG FRAME DETAIL B

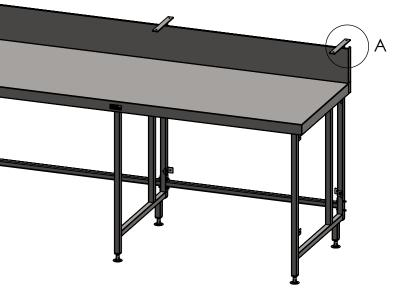


DETAIL A



SIDE ELEVATION

## FRONT ELEVATION





CONSTRUCTION NOTES :

- 1. TOPS MADE FROM 304 GRADE, 1.2mm STAINLESS STEEL.
- 2. CORE MADE FROM 3.0mm ZINC ANNEAL.
- 3. LEG FRAME MADE FROM 30mm STAINLESS STEEL SQ TUBE.
- 4. FEET ARE ADJUSTABLE STAINLESS STEEL DISC SHAPED FEET.

